



http://www.appeng.co.uk email: info@appeng.co.uk TEL: + 44 1825 764737 FAX: + 44 1825 768330

# **AS Series**

MOPD: 110 PSI (Plastic Body) or 150 PSI (Metal Body)

C<sub>v</sub> Range: 0.020 to 0.300

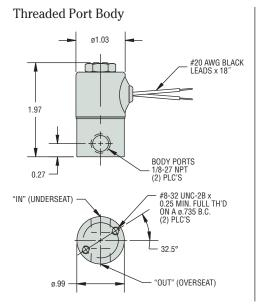
• 4.5 Watts (Plastic Body) or 7 Watts (Metal Body)

The AS Series is a 2-way isolation valve, designed to control the flow of various aggressive liquids and gases with several body and diaphragm materials. With a modular design, the AS offers performance flexibility and the protection your media needs from the solenoid's internal components. Numerous port configurations, voltage options, and coil constructions enable the AS Series to be a truly versatile miniature inert isolation valve, easily integrated into any complex or demanding system.

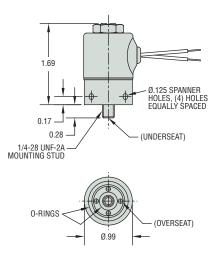
# Typical Applications

- · Analytical Instruments
- · Clinical Diagnostic Analyzers
- Bio-Instrumentation

### **Dimensions**



# Manifold Mount Body



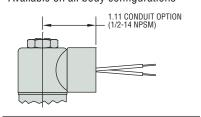
# MANIFOLD MATING DIMENSIONS Ø.359 ±.002 Ø.256 MAX. × 90° C'SINK R.256 (OVERSEAT) 1 × Ø.104, ORIFICE ≤ 5/64" 2 × Ø.104, ORIFICE ≥ 3/32"

DE BEND

STTAW DOOM

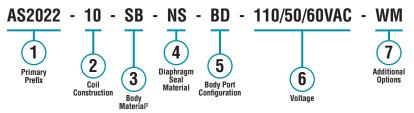
# Alternate 1/2" Conduit Housing Available on all body configurations

(UNDERSEAT)



# How To Order

Use the **Bold** characters from the choices listed on the following page to construct a product code.



## Example:

AS2022-10-SB-NS-BD-110/50/60VAC-WM

2-Way N.C. (1/2" conduit housing) solenoid valve, with externally rectified coil (lead-wires only), 304 stainless steel body, nitrile (NSF/FDA) diaphragm seal, #10-32 female straight thread, operating at 110/50/60 Volt AC with rectified coil and mounting bracket.

#### Notes

- 1. After the Primary Prefix, any "-Code" may be blank when standard (blank) selections are specified.
- 2. The Body Material option code, when specified, supercedes the standard body material indicated by the Primary Prefix.

# Part Prefix Table 1

Body Material	Orifice	MOPD (psig)	Max Back Pressure	C <sub>v</sub>	1 Primary Prefix	
	Body			BODY	Grommet Housing	Conduit Housing
303 Stainless Steel <sup>1</sup>	1/32	150	10	0.020	AS2011	AS2021
	3/64	110	10	0.035	AS2012	AS2022
	1/16	90	10	0.065	AS2013	AS2023
	5/64	70	10	0.090	AS2014	AS2024
	3/32	45	10	0.155	AS2015	AS2025
	1/8	15	5	0.240	AS2016	AS2026
	5/32	5	5	0.300	AS2017	AS2027
Polypropylene (1/8-27 NPT Female Thread body port only)	3/64	110	10	0.035	AS2032	AS2042
	1/8	15	10	0.240	AS2036	AS2046

<sup>\*</sup> Other body orifice sizes may be available, consult factory.

# 2 Coil Construction

(blank) = Tape-wrapped, Class-B, with 18" lead-wires\*

**W\_** = Tape-wrapped coil, lead-wires, non-standard length (specify in inches)

- 1 = Encapsulated coil, Class-B, lead-wires
- 2 = Molded coil, Class-F, lead-wires
- 3 = Encapsulated coil, Class-H, lead-wires
- **4** = Encapsulated coil, Class-B, 3/16" spade terminals (1/4" spade optional)
- 10 = Externally rectified coil (lead-wires only)
- 11 = Tape-wrapped coil, Class-H, lead-wires
- HC2 = Encapsulated coil, Class-B, EN175301-803 Style C, Industrial, 9.4mm, 2+1 poles

# (3) Body Material (Replaces Standard 303 SS)

- **BB** = Brass
- SB = 304 Stainless Steel
- SB5 = 316 Stainless Steel

# 4 Diaphragm Seal Material

- (blank) = Viton® diaphragm\*
  - **E** = EPR diaphragm
  - NS = Nitrile (NSF/FDA) diaphragm
  - **PF** = Perfluoroelastomer diaphragm

## (5) Body Port Configuration

- (blank) = 1/8-27 NPT female thread\*
  - $\mathbf{L}\dot{\mathbf{B}} = 1/4-18 \text{ NPT female thread}^2$
  - BD =#10-32 female straight thread (max. orifice = 1/8")2
  - LT = 1/8-28 BSPT female thread<sup>2</sup>
  - LU = 1/4-19 BSPT female thread<sup>2</sup>
  - MM = Manifold mount (1/4-28 UNF-2A mounting stud)<sup>2†</sup>
  - MM3 = Manifold mount (5/16-24 UNF-2A mounting stud)<sup>2†</sup>
    - **OB** = Omit body (operator style)<sup>2</sup>
  - **BI** = Bottom over-seat port, female thread (max. orifice = 1/8")<sup>2</sup> **BIM** = Bottom over-seat port, 1/8-27 NPT male thread
  - BIM = Bottom over-seat port, 1/8-27 NPT male thread (max. orifice = 5/64", brass body only)<sup>2</sup>
  - **BO** = Bottom under-seat port, female thread<sup>2</sup>
  - **BOM** = Bottom under-seat port, 1/8-27 NPT male thread (max. orifice = 1/8", brass body only)<sup>2</sup>
  - **RL** = 90° porting left hand<sup>2</sup>
  - **RR** = 90° porting right hand<sup>2</sup>

## 6 Voltage

- \_\_\_\_VDC = DC (specify voltage)
- \_\_\_\_\_VAC = AC Rectified only (specify voltage)

## 7 Additional Options

- Y = Yoke
- WM = Mounting bracket
- **OC** = Cleaned for oxygen use
- \* Standard selection; will be used unless otherwise specified. Standard selections are not referenced in final part number.

#### Notes

- 1. Use Prefixes from these rows if you want to use any of the other Body Materials listed under selection ③. Simply add the respective material code in the 3rd part number position (See Example).
- Not available with Polypropylene bodies.

Gems specializes in the design and manufacturing of custom solenoid valves and fluidic systems. If you don't see what you're looking for, or have a question, contact us at 800-378-1600 or info@gemssensors.com.

<sup>†</sup> Teflon® o-ring not suitable for manifold mount.